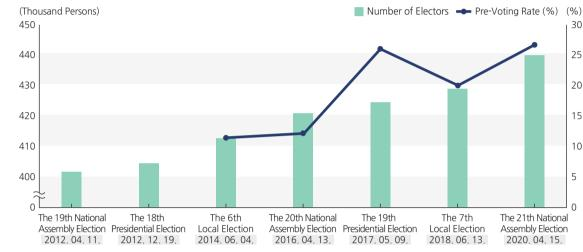
# Politics and Election

Democracy is regarded as the greatest achievement of the Republic of Korea (ROK), along with Changes in the National Assembly Election and the Number of Electors the rapid economic growth in what is dubbed "the miracle on the Han River." Korean democracy was based on the idea of participatory democracy and active voter participation. Recently, various efforts such as enacting the law on the franchise to overseas residents, implementing an early-voting system, and lowering the election age have been introduced to guarantee voting rights and increase voting participation.

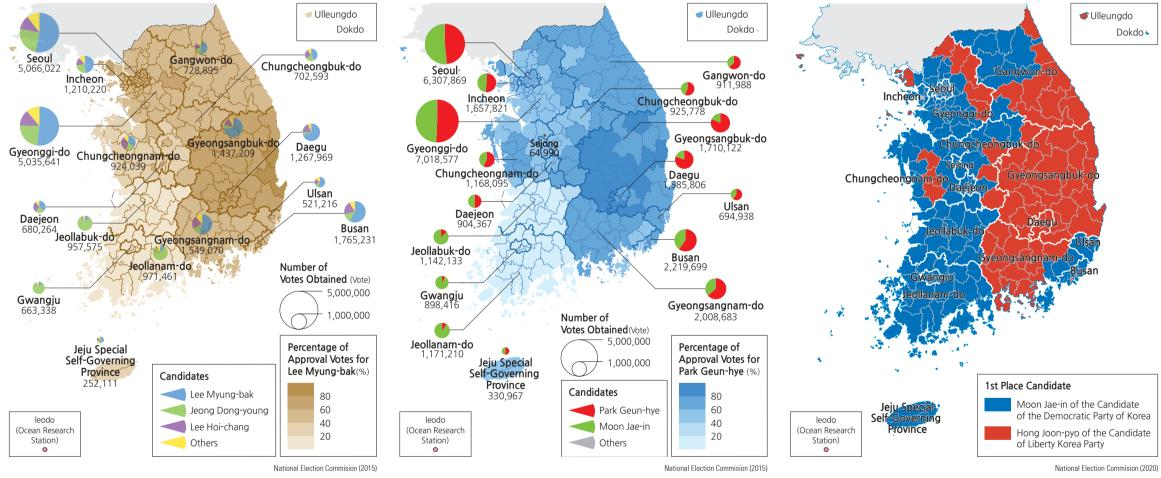
The ROK has adopted a five-year single-term system for the presidency and the unicameral National Assembly. National Assembly members are elected in single-member district first-past-the-post voting. These members are also elected in proportional representation, with seats allocated by political parties. In addition, as the local autonomy system was revived in 1991, members of local councils have been elected in local elections. Since 1995, the Simultaneous Nationwide Local Elections have been held every four years. The culture of grassroots democracy is building a solid foundation of democracy for Korea by these elections, in which local citizens in each administrative district organize a local



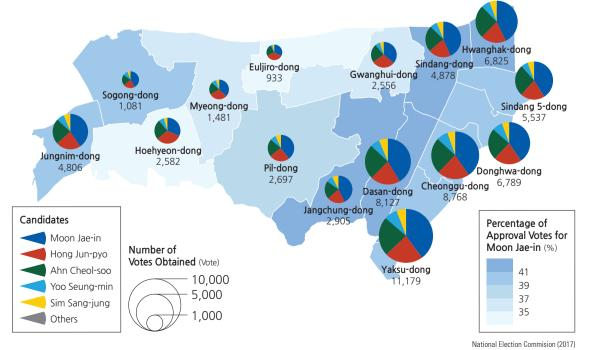
Results of the 17th Presidential Election (2007)



Results of the 19th Presidential Election (2017)



Results of the 19th Presidential Election: Jung-gu, Seoul (2017)



council, choose an administrative representative such as the mayor, provincial governor, and county governor, and select policy agendas.

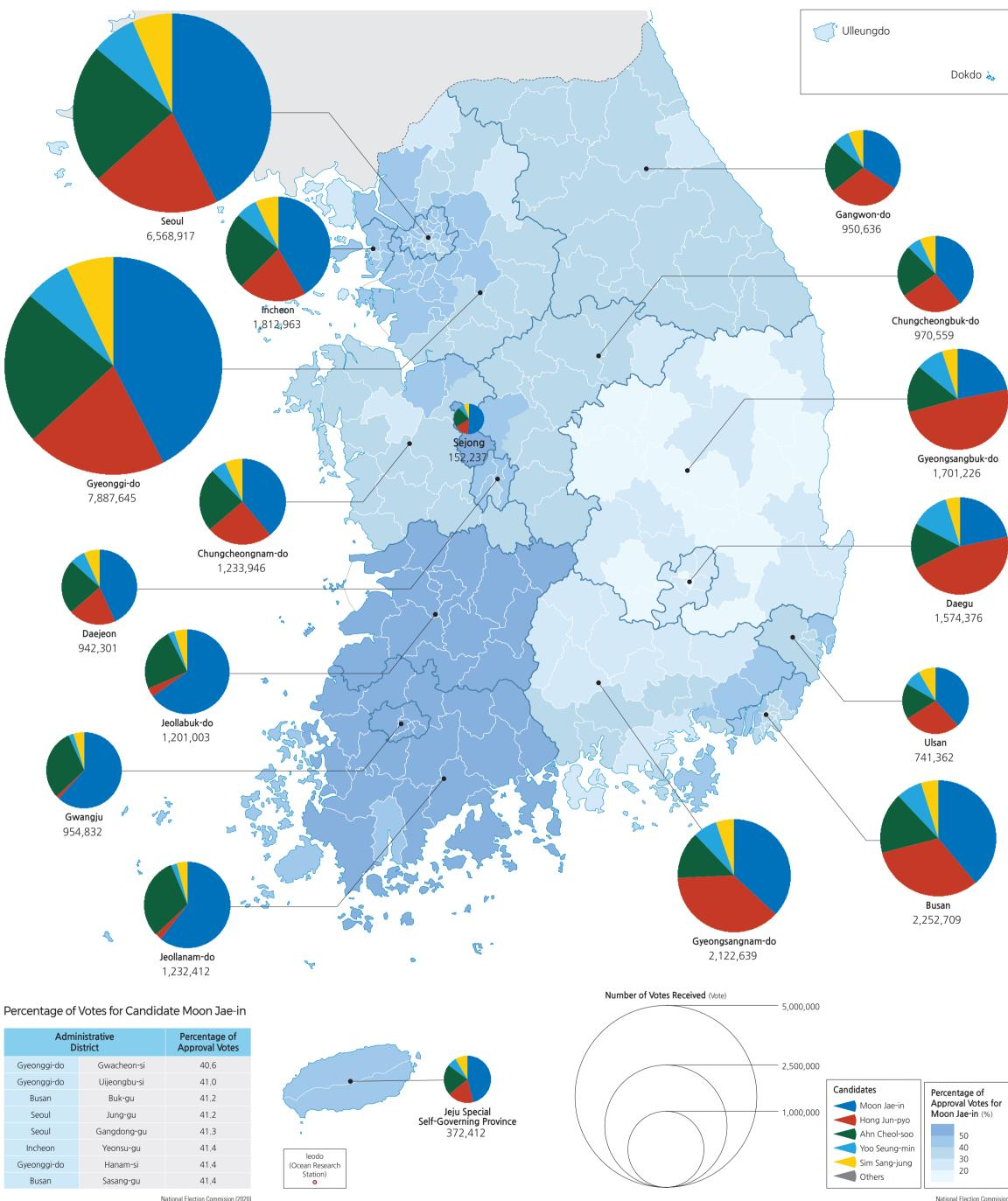
In 1987, the ROK adopted a five-year single-term system for the presidency through a constitutional amendment that gave citizens the direct vote to elect the president. The 19th presidential election in May 2017 attracted 13 candidates, such as Moon Jae-in of the Democratic Party of Korea, Hong Junpyo of the Liberty Korea Party, Ahn Cheol-soo of People's Party, Yoo Seung-min of the Bareun Party, and Sim Sang-jung of the Justice Party.

The turnout rate was 77.2%. Voters chose Moon Jae-in of the Democratic Party of Korea, who received 13,423,800 votes (41.09%). Candidate Moon Jae-in took first place in the Seoul Metropolitan Area, the Honam region, the Chungcheong region, and Busan. Candidate Hong Jun-pyo received high support in the Yeongnam region and some parts of Gangwon-do. Presidential elections are generally between candidates of either a progressive or conservative political leaning. Voting tendencies vary by region, urban-rural divide, class, and gender. Voting tendencies by region and generation have emerged as important factors in election results, leading to high interest in the differences in voter turnout by region and generation.

In the 18th presidential election in 2012, Park Geun-hye of the Saenuri Party, Moon Jae-in of the Democratic United Party, and independents Park Jong-son, Kim So-yeon, Kang Ji-won, and Kim Sun-ja ran for office. Park Geun-hye of the Saenuri Party won the presidency with 55.15% of the vote. Opponent Moon Jae-in of the Democratic United Party received 48.02% of votes. Park

#### **Presidential Election**

Results of the 19th Presidential Election (2017)



in the Yeongnam region and Moon in the Honam region were dominant, and a fierce two-candidate battle occurred in the Seoul Metropolitan Area and the Chungcheong region.

A total of 10 candidates competed in the 17th presidential election in 2007, including Lee Myung-bak of the Grand National Party, Chung Dong-young of the United New Democratic Party, and Lee Hoi-chang, who was an independent. Lee Myung-bak won with 48.76% of the vote, while Chung Dong-young received 26.14%. Lee Myung-bak took first place in all regions except the Honam region.

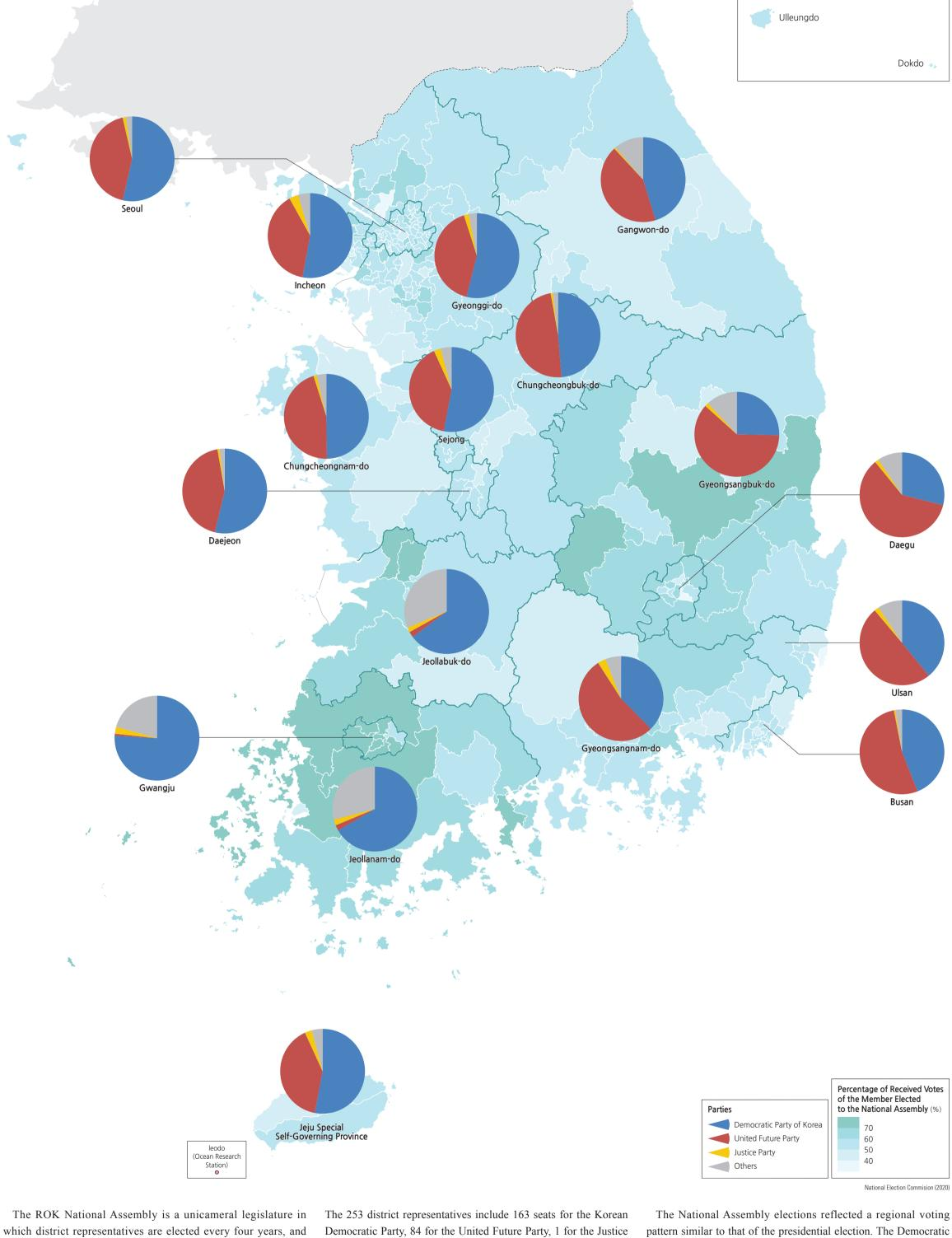
Party of Korea received 41.1% of the votes. Jun-pyo Hong of the Liberty Korea Party, the second most voted candidate, received 24.0%. There are a few cities and districts that show results similar to the national average, such as Gwacheon, Hanam, Uijeongbu in Gyeonggi-do, Buk-gu and Sasang-gu in Busan, Jung-gu and Gangdong-gu in Seoul, Yeonsu-gu in Incheon. In particular, cities and districts where the voting turnout follows the nationwide pattern are concentrated in the Seoul Metropolitan Area. Traditionally, the Seoul Metropolitan Area is free from the voting

In the 19th presidential election, Moon Jae-in of the Democratic tendency that shows dominant support for the conservative or progressive parties seen in other regions. Therefore, no single party was dominant at the previous elections in the Seoul Metropolitan Area. Considering an apparent difference in voting patterns between young adults and older and middle-aged populations, such competition between conservative and progressive political parties can partly be explained by the even composition of the population in the Seoul Metropolitan Area where the young adult and older and middle-aged populations are evenly distributed due to the consistent influx of young adults.

Dokdo

## **Election of Members of the Natioinal Assembly**

Results of the 21st National Assembly Election (2020)

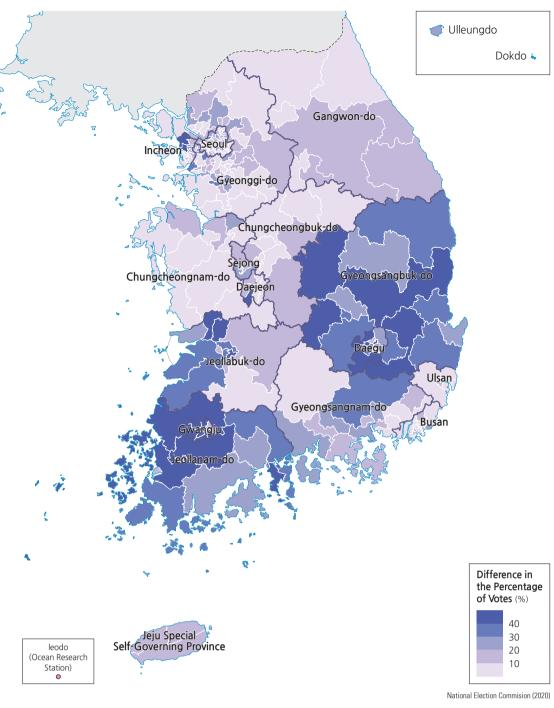


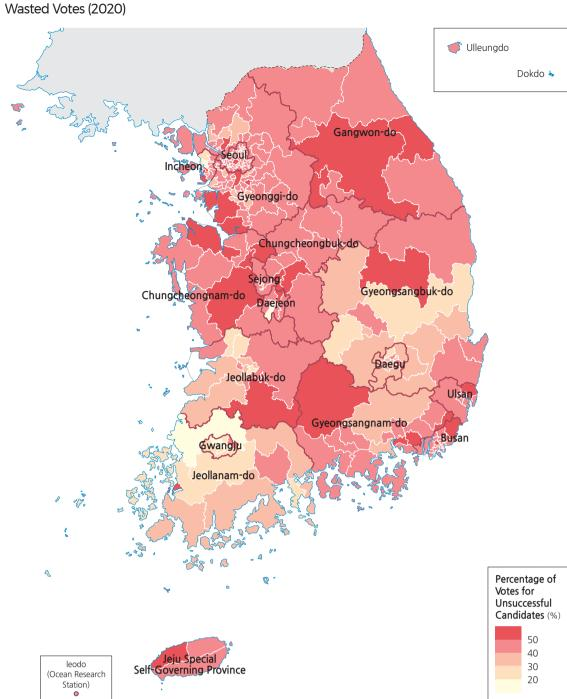
political parties choose representatives proportionally, by vocation and specialty, based on approval by party members. In the 21st National Assembly Election of April 2020, a total of 253 district representatives and 47 proportional representatives were elected. Party.

Party, and 5 independents. Representatives chosen proportionally included 17 seats for the Citizen's Party of Korea, 19 for the Future Korea Party, 5 for the Justice Party, and 3 for the Open Democratic

Party of Korea secured many seats in the Seoul Metropolitan Area and the Honam region. On the other hand, the United Future Party won many seats in Gyeongsangbuk-do, Gyeongsangnam-do, and Gwangwon-do.



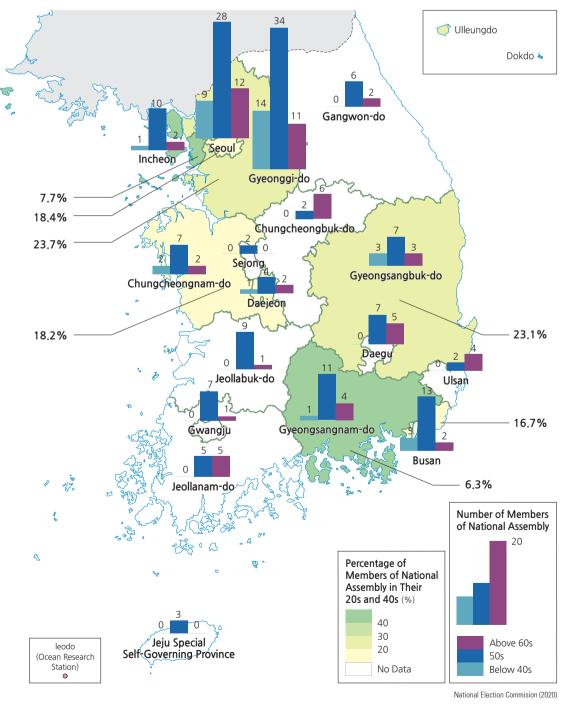




Gender Representation in the Elected Candidates (2020)







🦪 Ulleungdo Dokdo 🌢 Gangwon-do Incheon Gyeonggi-do - 0227 Chungcheongbuk-do Gyeongsangbuk-do Chungcheongnam-do Daegu Jeollabuk-do Gyeongsangnam-do Gwangi Busan A 13. Jeollanam-do \_\_\_Daegu Gwangju1-. A V° 10 A 3 2 ° 3 2 2 4 Nomen Elected to the National Assembly 0 Jeju Special Self-Governing Province leodo (Ocean Research Station) • Male Female National Election Commision (2020)

In addition, as the members of the National Assembly have adopted a single-member constituency, by which a candidate who receives a majority of votes is elected, many votes are wasted in areas where the difference in approval ratings for competing political parties is narrow. Particularly, the difference in the number of votes between the elected and second-place candidates

is relatively small in the Seoul Metropolitan Area and the central region and is large in the Honam and Yeongnam regions. Therefore, in order to deal with the problem of the election system, the 21st National Assembly election introduced a new system in which some proportional representation seats are allocated to political parties with many wasted votes in the local districts.

been increasing proportionately. However, the proportion of women elected to local positions is still low. There is also a growing demand to reflect the voices of the younger generation in politics. Recently, more representatives in their 30s and 40s are entering the National Assembly.

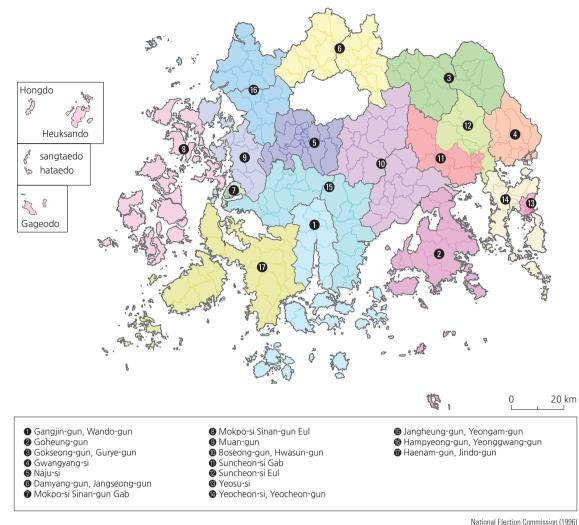
Percentage of Votes for Unsuccessful Candidates (%)						
	50					
	40					
	30					
	20					

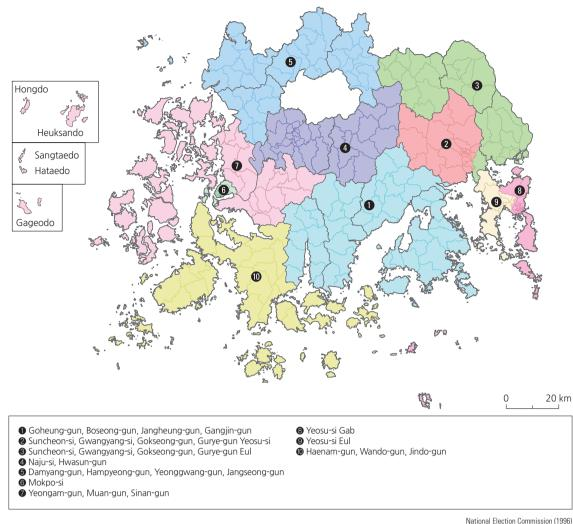
National Election Commision (2020)

The number of women elected to the National Assembly has

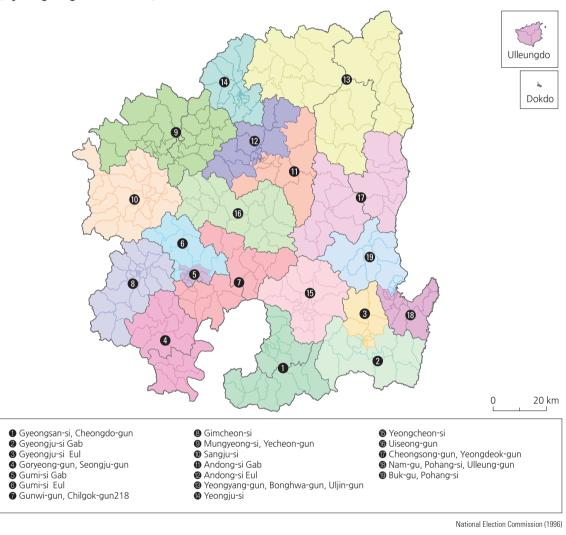
Constituencies of the National Assembly Election in Areas with Declining Population (Jeollanam-do, 1996)

Constituencies of the National Assembly Election in Areas with Declining Population (Jeollanam-do, 2020)





Constituencies of the National Assembly Election in Areas with Declining Population (Gyeongsangbuk-do, 1996)

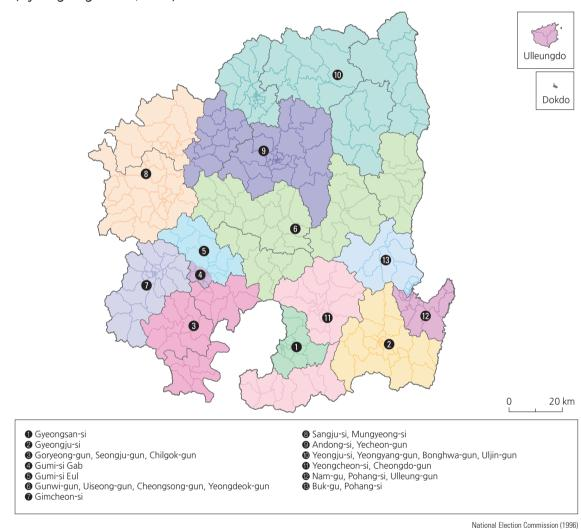


Constituencies of the National Assembly Election in Areas with Declining Population (Gyeongsangbuk-do, 2020)

h.

20 km

Public Official Election Act (2020)



# Changes in the Constituency Numbers for National Assembly Elections and Seats (1996-2020)

	Seoul	Busan	Daegu	Incheon	Gwangju	Daejeon	Ulsan	Sejong	Gyeonggi	Gangwon	Chungbuk	Chungnam	Jeonbuk	Jeonnam	Gyeongbuk	Gyeongnam	Jeju	Total
The 15th National Assembly Election (1996)	47	21	13	11	6	7			38	13	8	13	14	17	19	23	3	253
The 16th National Assembly Election (2000)	45	17	11	11	6	6	5		41	9	7	11	10	13	16	16	3	227
The 17th National Assembly Election (2004)	48	18	12	12	7	6	6		49	8	8	10	11	13	15	17	3	243
The 18th National Assembly Election (2008)	48	18	12	12	8	6	6		51	8	8	10	11	12	15	17	3	245
The 19th National Assembly Election (2012)	48	18	12	12	8	6	6	1	52	9	8	10	11	11	15	16	3	246
The 20th National Assembly Election (2016)	49	18	12	13	8	7	6	1	60	8	8	11	10	10	13	16	3	253
The 21st National Assembly Election (2020)	49	18	12	13	8	7	6	2	59	8	8	11	10	10	13	16	3	253

The constituency reflects the political system and always changes with demographic change and movement. Recently, the debate about the National Assembly constituency has become an important political issue as the population continues to decline in some constituencies, and the population continues to increase in the Seoul Metropolitan Area. Thus, realignment of the National Assembly constituency has often been carried out just before elections. Followed by the verdict of the Constitutional Court, which sets an upper limit for the proportion of voters between the largest population constituency and the lowest population constituency, the constituencies, particularly in

rural areas and old central business districts with small populations, have been realigned and merged. For example, in Jeollanam-do and Gyeongsangbuk-do, where population decline is evident, two to three administrative districts were merged to form a new constituency, and some regions of urban and rural counties were divided and re-aligned to form a new constituency. This realignment led to an inconsistency between administrative districts and constituencies for the National Assembly, undermined regional representation, and excessively expanded the area of the constituency in which administrative districts were merged.

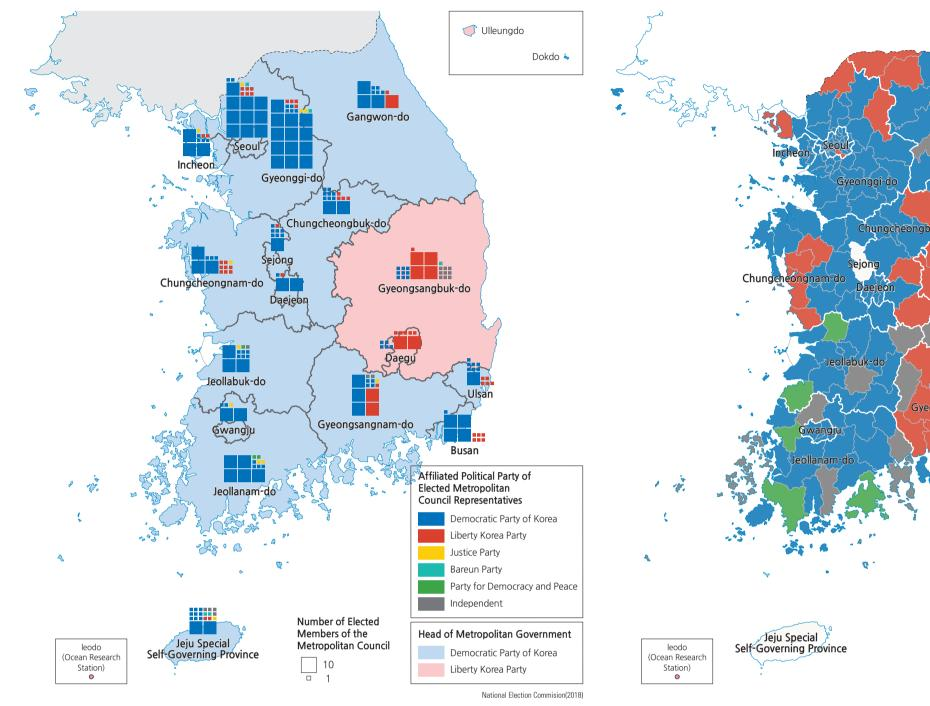
## **Local Election**

In local elections (every four years), local and metropolitan council members and heads of local and metropolitan governments are chosen. Council members consist of district representatives and proportional representatives.

In the 7th Simultaneous Local Election of 2018, 14 candidates from the Democratic Party of Korea, two from the Liberty Korea Party, and one independent were elected as mayors and governors of metropolitan cities and provinces. In the election of the metropolitan council, the ruling party secured many seats; 652 candidates from the Democratic Party of Korea and 137 from the Liberty

Korea Party. As the result of the election for the heads of local government, 151 candidates from the Democratic Party of Korea, 53 from the Liberty Korea Party, five from the Party for Democracy and Peace, and 17 independents were elected as mayors, county heads, and district heads. Regarding the result of the local council election, 2926 council members were elected with the exception of Sejong Metropolitan Autonomous City and Jeju Special Self-governing Province, where local councils are not established. The local council is the foundation for grassroots democracy and accommodates diverse constituencies, including women and members of the younger generation.

Results of the 7th Local Election: Heads of Metropolitan Governments and Councils (2018)



Results of the 7th Local Election: Representative of Local Councils (2018)

Incheon

. .

Jeollabuk-do 25

Jeollanam-do

32

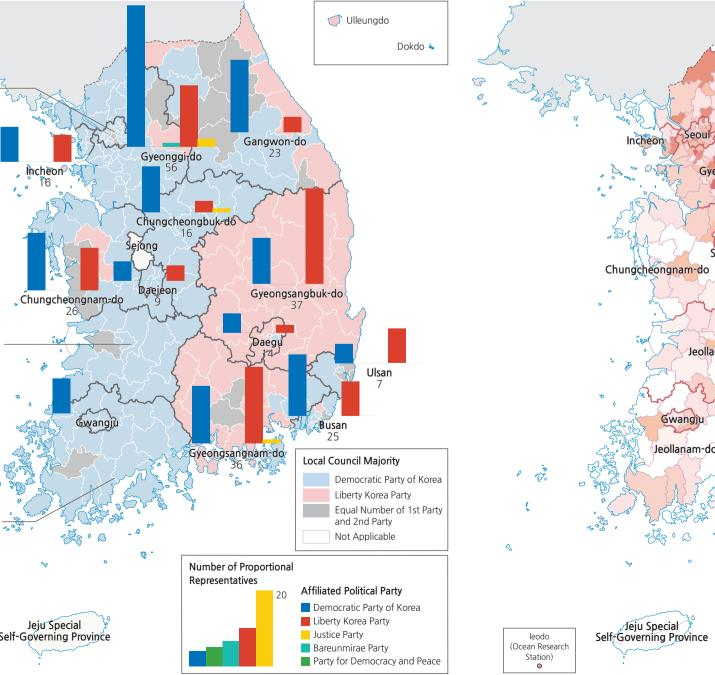
leodo

Ocean Researd

Station)

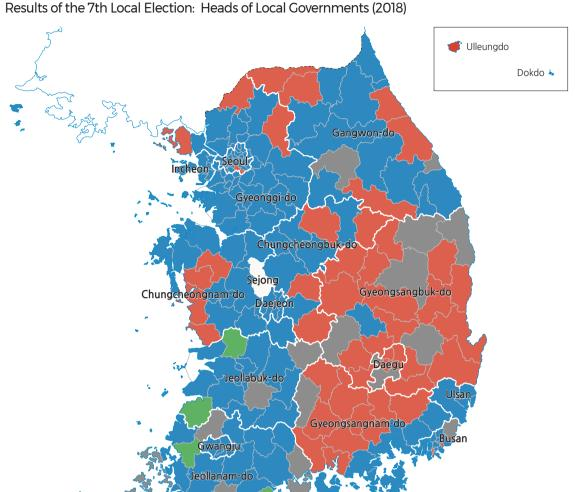
🍼 Ulleungdo Dokdo 🎍

Gender Representation in the Local Councils (2018)



\* Sejong and Jeju Special Self-Governing Province do not form a Basic Council

National Election Commision(2018)



# Affiliated Political Party Democratic Party of Korea

Gangwon-de

Gyeongsangnam-do

Chungcheongbuk-do

Jeollabuk-do

Liberty Korea Party
Party for Democracy and Peace
Independent
Not Applicable

National Election Commision(2018



Council Members					
	50				
	40 30				
	20				
	10				
	Not Applicable				

National Electio